5G-XHaul: A Novel Wireless-Optical SDN Transport Network to Support Joint 5G Backhaul and Fronthaul Services

Daniel Camps-Mur, Jesús Gutiérrez, Eckhard Grass, Anna Tzanakaki, Paris Flegkas, Kostas Choumas, Dimitris Giatsios, Arash Farhadi Beldachi, Thierno Diallo, Jim Zou, Peter Legg, Jens Bartelt, Jay Kant Chaudhary, August Betzler, Joan Josep Aleixendri, Ricardo González, and Dimitra Simeonidou

The increased carrier bandwidth and the number of antenna elements expected in 5G networks require a redesign of the traditional IP-based backhaul and CPRI-based fronthaul interfaces used in 4G networks. We envision future mobile networks to encompass these legacy interfaces together with novel 5G RAN functional splits.

ABSTRACT

The increased carrier bandwidth and the number of antenna elements expected in 5G networks require a redesign of the traditional IP-based backhaul and CPRI-based fronthaul interfaces used in 4G networks. We envision future mobile networks to encompass these legacy interfaces together with novel 5G RAN functional splits. In this scenario, a consistent transport network architecture able to jointly support backhaul and 4G/5G fronthaul interfaces is of paramount importance. In this article we present 5G-XHaul, a novel transport network architecture featuring wireless and optical technologies and a multi-technology software defined control plane, which is able to jointly support backhaul and fronthaul services. We have deployed and validated the 5G-XHaul architecture in a city-wide testbed in Bristol.

INTRODUCTION

To date, 4G networks have been deployed using two main types of architectures: Distributed Radio Access Networks (D-RANs), where a full base station stack is included in each cell site; and Centralized RANs (C-RANs), where the cell site only features the remote radio heads (RRHs) and the radiating elements, and the baseband units (BBUs) are centralized in a remote location. The C-RAN architecture is more energy efficient and augments network capacity through inter-cell coordination, but imposes very strict requirements on the transport network connecting the RRHs and the BBUs, known as fronthaul. Instead, D-RAN only requires the transport of IP packets between the cell site and the core network through a transport network, commonly known as backhaul. In current deployments, fronthaul and backhaul are implemented as entirely separate networks based on different technologies.

The C-RAN architecture is, in its current form, based on digitized radio samples, for example, Common Public Radio Interface (CPRI), which does not scale to 5G RANs. Hence, alternative RAN functional splits between the cell site and a centralized location have been proposed that trade-off centralization gains with reduced requirements to the transport network [1]. This work has led to the eCPRI standard [2], supporting a variety of functional splits. 3GPP has also embraced a 5G RAN architecture able to support multiple functional splits, where a base station is split into a centralized unit (CU), a distributed unit (DU), and a remote unit (RU) [3].

We argue that several RAN functional splits will coexist in the upcoming 4G/5G landscape, featuring D-RAN in situations where backhaul is limited (e.g., small cells), traditional CPRI-based fronthaul for 4G networks, and novel eCPRI-based fronthaul for future 5G RANs. A unified transport network architecture is needed to serve all these interfaces while supporting multi-tenancy, through a cohesive set of data-plane technologies and a common control and management plane that minimizes operational costs.

This article describes and evaluates a novel transport architecture referred to as 5G-XHaul. It features wireless and optical technologies and a control plane based on Software Defined Networking (SDN) that is able to jointly transport fronthaul and backhaul services. Our contribution is complementary to Ericsson's Transport Intelligent Function (TIFs) described in [4], whereby the 5G-XHaul network could be considered an SDN enabled underlay interacting with Ericsson's TIF. In addition, unlike China Mobile's Slice Packet Network (SPN) [5], which uses an Ethernet-based transport, 5G-XHaul advocates for a solution that provides flexible allocations for a transport slice directly within the optical domain. To the best of our knowledge, this is the first work where a joint backhaul/fronthaul transport network is experimentally demonstrated in a realistic city-wide testbed.

THE 5G-XHAUL ARCHITECTURE 5G-XHAUL DATA PLANE ARCHITECTURE

We envision 5G RANs consisting of two different layers. A first layer of macro-cells is collocated with the already deployed 4G grid. 5G macro-cells are expected to operate with an exemplary carrier

Daniel Camps-Mur, August Betzler, Joan Josep Aleixendri, and Ricardo González are with I2CAT; Jesús Gutiérrez is with IHP; Eckhard Grass is with IHP and Humboldt-University Berlin; Anna Tzanakaki is with the University of Bristol and the University of Athens; Paris Flegkas and Kostas Choumas are with the University of Thessaly; Dimitris Giatsios is with the Network Implementation Testbed Laboratory; Arash Farhadi Beldachi, Thierno Diallo, and Dimitra Simeonidou are with the University of Bristol; Jim Zou is with ADVA Optical Networking SE; Peter Legg is with Blu Wireless Technology Ltd.; Jens Bartelt is with Airrays GmbH; Jay Kant Chaudhary is with TU Dresden.

Digital Object Identifier: 10.1109/MCOM.2019.1800836

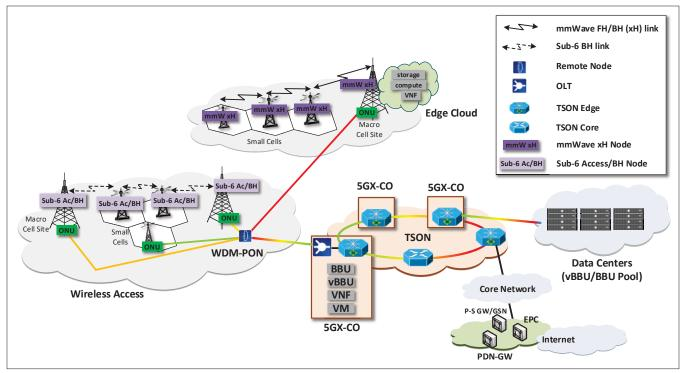


Figure 1. 5G-XHaul data plane architecture.

bandwidth of 100 MHz in the 3.5 GHz band. This layer will be complemented with a dense layer of small cells deployed on lamp posts or street furniture, which may operate at millimeter wave (mmWave) frequencies, thus providing additional area capacity. While various RAN functional splits may be considered for the macro-cell layer, small cells will likely feature higher functional splits, thus relaxing the requirements on the transport.

The 5G-XHaul data plane architecture is depicted in Fig. 1. A wireless transport segment, potentially including multiple hops, connects the small cells to the wired network. Macro-cells featuring Massive MIMO antenna arrays are connected to an optical transport segment comprising two different technologies:

- A passive high capacity WDM-PON network in the access, connecting the macro-cells to the central offices (5GX-CO in Fig. 1).
- An active Time Shared Optical Network (TSON) in the metro segment, connecting 5GX-COs together, and with the core network.

The 5GX-CO is seen as a virtualized environment where backhaul services and (virtual) BBUs are hosted. 5G-XHaul may be serving RAN networks from different tenants featuring different functional splits, for example, a CPRI-based interface and a traditional IP-based backhaul interface. Thus, the 5GX-CO needs to be able to host the functions required to serve both types of interfaces. Nevertheless, the architecture also allows to concentrate backhaul services and BBUs in only a subset of the 5GX-COs, achieving then higher centralization gains [6]. To enable centralization, both the optical access and metro segments support the transmission of joint backhaul (Ethernet) and fronthaul (CPRI) connectivity services. The interested reader is referred to [7] for a blueprint deployment of the 5G-XHaul architecture in a typical European city.

The 5G-XHaul transport network considers the following wireless and optical technologies.

Scalable Massive MIMO: Large Massive MIMO arrays used by 5G macro-cells pose significant challenges in a CPRI-based C-RAN architecture. 5G-XHaul features a novel RAN functional split where antenna processing is offloaded to the Massive MIMO array [8]. This allows the transport network to scale with the number of spatial streams, rather than with the number of antenna elements as in traditional CPRI.

Wireless Transport: The wireless transport segment in Fig. 1 connects the small cells to the optical segment, and is dimensioned to support Ethernet backhaul services. This segment consists of two types of technologies:

- Unlicensed mmWave technologies operating V-Band (60 GHz).
- Technologies operating in the unlicensed 5 GHz band (Sub-6). We expect these devices to be based on IEEE 802.11ad and IEEE 802.11ac/ ax radios, respectively, benefiting from the economies of scale associated with IEEE 802.11 technologies.

Thus, in 5G-XHaul, high capacity 60 GHz links are combined with lower capacity but non-line of sight (NLoS) capable Sub-6 radios to form a heterogeneous wireless mesh network.

Optical Transport: The optical segment of the 5G-XHaul data plane architecture involves WDM-PON in the access segment and TSON in the metro segment.

The 5G-XHaul WDM-PON solution encompasses an optical networking unit (ONU), typically located in a macro-cell site; and an optical line termination (OLT) located at the 5GX-CO. Up to 40 different ONUs can be multiplexed over a single trunk fiber by means of a passive dense wavelength division multiplexing (DWDM) filter in the field. Each wavelength channel is capable of a symWDM-PON offers to 5G-XHaul a transparent interface that can deliver both Ethernet (backhaul) and CPRI (fronthaul) services on different wavelengths, using a transponder that receives the Ethernet/ CPRI streams in colorless grey wavelength channels and converts them to DWDM wavelengths.

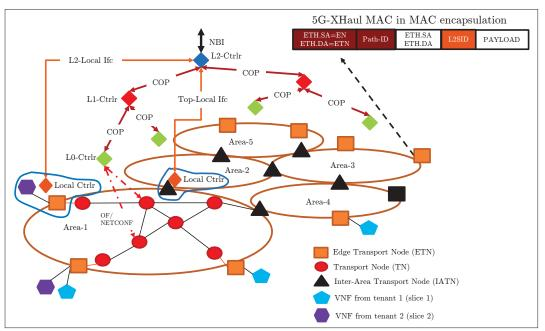


Figure 2. 5G-XHaul control plane architecture.

metric data rate of 10 Gbps or 25 Gbps, depending on the reach and the optical modulation format used. An additional feature of this solution is the use of an inexpensive vertical-cavity surface-emitting (VCSEL) tunable laser in the ONU. The VCSEL is controlled by the OLT to autonomously tune to the correct wavelength, using an out-of-band communication channel between ONU and OLT. This solution has been standardized in the newly-consented ITU-T G.698.4 standard [9], lowering significantly the operational costs associated with WDM-PON. WDM-PON offers to 5G-XHaul a transparent interface that can deliver both Ethernet (backhaul) and CPRI (fronthaul) services on different wavelengths, using a transponder that receives the Ethernet/ CPRI streams in colorless grey wavelength channels and converts them to DWDM wavelengths.

TSON is an active optical technology that provides sub-wavelength granularity [10], supporting natively the transport of both Ethernet and CPRI services forwarded through different wavelengths. TSON features TSON edge nodes, which collect/ deliver Ethernet or CPRI traffic through a set of input/ output optical interfaces; and TSON core nodes, which forward optical bursts multiplexed in time on each wavelength. Packets from each input interface are received at the TSON edge, and are aggregated into the different slots forming the TSON frame. The reverse process is implemented at the receiver edge. TSON is currently prototyped on an FPGA platform providing programmability, not only in terms of the various parameters that define the TSON frame, but also in the logic mapping input ports to slots in the TSON frame. CPRI is natively supported in TSON edge nodes through a Xilinx GTH Transceiver IP core supporting CPRI protocol option 5.

5G-XHAUL CONTROL PLANE ARCHITECTURE

5G-XHaul features a multi-technology control plane built on the following design principles.

SDN Architecture: A logically centralized control plane is considered, offering higher-lev-

el Application Programming Interfaces (APIs), enabling automation and easing the integration with other software systems, for example, an NFV ETSI MANO system.

Hierarchical Control: 5G-XHaul considers technology specific controllers for different transport network segments. For example, a wireless specific controller can allocate paths while considering cross-link interference, whereas a TSON controller derives the TSON TDM schedule depending on the allocated paths. In addition, to provide endto-end connectivity services, a higher, technology agnostic, control layer is considered that provides forwarding across technology segments.

Scalable Virtualization and Multi-Tenancy: Multiple tenants may connect their physical or virtual network functions (PNFs/VNFs) through the 5G-XHaul transport network. To allow scalability, a layer 2 based overlay mechanism is used to enable network virtualization.

Two Native Forwarding Abstractions–Ethernet and CPRI: Ethernet is supported across the wireless and optical domains, where an active processing of the Ethernet header is performed in each hop. Native CPRI is supported only in the optical domain, being the CPRI interfaces mapped transparently between TSON and WDM-PON.

The 5G-XHaul control plane architecture is illustrated in Fig. 2. Two main components can be distinguished: i) a data plane abstraction composed of three different transport functions; and ii) a hierarchy of SDN controllers.

The three transport functions are known as the transport nodes (TNs), the edge transport nodes (ETNs), and the inter-area transport nodes (IATNs). TNs are grouped in control plane areas, controlled by a common Level-0 (L0) SDN controller (green diamond in Fig. 2). L0 controllers proactively install in each TN a set of unidirectional label switched paths, which provide connectivity between all ETNs and IATNs within the control plane area. ETNs implement the binding between the per-tenant P/

VNFs connected to the 5G-XHaul transport network, and the label switched paths available in each control plane area. Additionally, IATNs sit between areas and perform the required stitching between the corresponding label switched paths in each area. In 5G-XHaul, user plane traffic will flow mostly toward the 5GX-COs, whereas control traffic between nearby base stations may be local to a control plane area. To isolate TNs from per-tenant state, ETNs implement a MAC-in-MAC encapsulation (Fig. 2). The outer VLAN tag included in the encapsulated frame is used by the TNs as a forwarding label (Path-ID), whereas the inner VLAN tag (Layer 2 Segment ID - L2SID) in the customer Ethernet frame is used to disambiguate different slices at the receiving ETN. Thus, although 5G-XHaul leverages MAC in MAC encapsulation, it does not use MAC learning, but instead it proactively establishes label switched paths. A slice in 5G-XHaul is the virtual layer 2 service connecting distributed functions of a given tenant. This slice can be isolated either logically and/or in terms of performance via different priorities in the wireless segment, wavelengths in WDM-PON, or wavelength and TDM slots in TSON. The interested reader is referred to [11] for a detailed description of the 5G-XHaul approach to network virtualiza-

Figure 2 depicts a first layer of technology specific (wireless and optical) SDN controllers (L0 controllers) that use OpenFlow and NETCONF to control and manage the network devices. They interface with Level-1 (L1) controllers by means of the Control Orchestration Protocol (COP) [12], where the service-call model has been extended to accommodate unidirectional VLAN-based label switched paths, and the service-topology model has been extended to accommodate the 5G-XHaul ETN and IATN functions [13]. The L1 controller receives an end-to-end connectivity service request to connect two ETNs from the Level 2 (L2) controller, again through a COP-based interface, and decides how to instantiate an endto-end connectivity service spanning multiple control plane areas. The L2 controller programs ETNs and IATNs via the L2-Local interface.

Finally, it is worth noting that the aforementioned control functions (L0, L1, and L2 controllers) can be virtualized and deployed as VNFs using a MANO service platform.

EXPERIMENTAL EVALUATION OF THE 5G-XHAUL ARCHITECTURE

The 5G-XHaul architecture was evaluated in a citywide testbed deployed in Bristol, UK, whose physical topology is illustrated in Fig. 3. The deployed infrastructure features all novel 5G-XHaul wireless (Sub-6 and 60 GHz) and optical (WDM-PON and TSON) technologies.

The topology consists of a high-speed Wi-Fi access point (AP) backhauled through a multihop hybrid wireless mesh network spanning several sites in the Bristol waterfront. The multi-hop network comprises four 60 GHz links, operating in LoS conditions, and one Sub-6 link operating in NLoS conditions. Link distances spanned approximately between 120 and 220 meters. The wireless segment terminates at the WeThe-Curious science museum, where dark fiber was

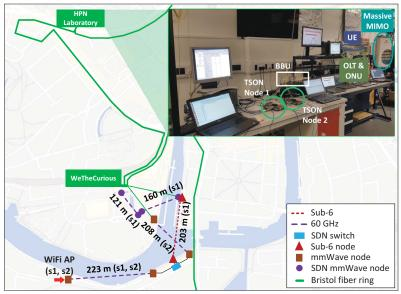


Figure 3. 5G-XHaul BiO testbed overview. Wireless SDN and optical network at HPN laboratory.

made available connecting to the Bristol University building, where the optical segment of the 5G-XHaul architecture is deployed. The optical segment consists of:

- WDM-PON ONUs connecting to WeTheCu-
- rious.
- The corresponding WDM-PON OLT
- Two back-to-back TSON nodes

Fiber spools were used between the TSON nodes and between the OLT and the ONUs to emulate alternative deployment distances.

The previous infrastructure was controlled using two L0 SDN controllers, one per segment (wireless and optical). L1 and L2 controllers were used to coordinate the two domains, being hosted on virtual machines (VMs) instantiated on an OpenStack cluster (not shown in Fig. 3). The control plane provisions the label switched paths that support backhaul services.

Our goal was to benchmark the performance of the 5G-XHaul architecture and to demonstrate the joint provision of backhaul and fronthaul services in a multi-tenant fashion. For the former we instantiate two backhaul slices, each consisting of:

- A virtual Wi-Fi AP instantiated over the physical AP
- Two unidirectional end-to-end label switched paths
- A VM delivering an HD video service

To provide isolation, each backhaul slice is forwarded through a different path in the wireless mesh. To provision a fronthaul service, a Massive MIMO antenna array and a BBU were also deployed at the Bristol University site. The Massive MIMO antenna array was connected to a WDM-PON ONU, the BBU to a TSON node, and CPRI was used to fronthaul the time domain radio samples between the BBU and the antenna array.

BENCHMARKING 5G-XHAUL WIRELESS AND OPTICAL SEGMENTS

Figure 4 depicts the latency and throughput performance of the wireless segment and of the endto-end backhaul slices, respectively. The solid lines in Fig. 4 show all wireless links introducing a worst

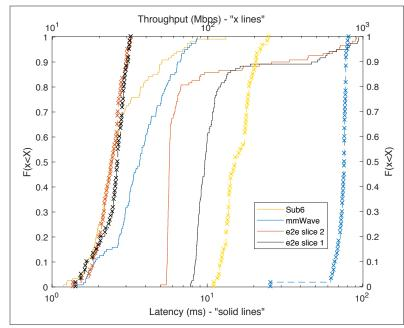


Figure 4. Benchmark of the 5G-XHaul architecture (latency/throughput).

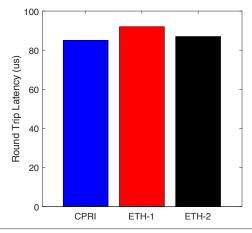


Figure 5. Concurrent CPRI and Ethernet services over 8 km fiber.

case round trip delay below 10 ms. The end-toend round trip delay experienced by each slice is below 15 ms for 80 percent of the packets, but shows a long-tail behavior of almost 100 ms. This is due to the varying performance delivered by the Wi-Fi AP used in the access network, which is subject to interference.

The crossed lines in Fig. 4 show how the 60 GHz links provide a stable performance between 600 Mb/s and 800 Mb/s, which is determined by the Modulation and Coding Scheme (MCS) allowed by the existing propagation conditions. The Sub-6 link, featuring an IEEE 802.11ac radio operating with a bandwidth of 80 MHz, delivers a throughput between 100 Mb/s and 250 Mb/s, with variations again introduced by the use of a dynamic MCS. The end-to-end performance of each backhaul slice is, however, significantly smaller (20 Mb/s), and is limited by the wireless access technology in use (IEEE 802.11g Wi-Fi).

To assess the performance of the optical segment, we first validate the error-free provision of Ethernet services up to 10 Gb/s and CPRI line rate 5 (4.9 Gb/s), using the integrated TSON and WDM-PON technologies. To deliver the required services, one of the TSON edge nodes features three SFP+ interfaces connected to the WDM-PON OLT. Two OLT ports deliver the Ethernet traffic flowing through each backhaul end-to-end slice, and the other port delivers the CPRI samples to the Massive MIMO antenna array. The other TSON edge node features two SFP+ interfaces, one connected to an Ethernet switch that serves backhaul traffic, and another one connected to the BBU.

The next performance measure is the round trip delay through the 5G-XHaul optical segment, for both the Ethernet and CPRI services. The overall delay includes TSON and WDM-PON propagation delays, as well as the delay stemming from the various fiber deployment lengths. For WDM-PON, the delay is introduced by the OLT and ONU transponder cards and by the WDM filters. For TSON, being an active technology, processing delays are introduced by a PHY IP core in the case of CPRI, and by the PHY+MAC IP core, plus the additional processing required to analyze label switched paths, in the case of Ethernet.

In the case of Ethernet we observe:

- A round trip of 3.241 µs for the back-to-back (B2B) scenario
- 86.144 μs for the 8 km fiber
- 169.175 μs for the 16 km fiber

To understand the contribution of the WDM-PON and TSON segments to the round trip latency, we measure for the B2B case a TSON PHY+MAC IP Core delay of 2.974 μ s, a TSON processing delay of 0.167 μ s, and a WDM-PON delay of 100 ns. Notice that fibre introduces a propagation delay of 5 μ s per km. In the case of CPRI the following round trip delays are measured:

- 0.99 μs in the B2B case
- 84.19 µs for the 8 km fiber
- 166.86 µs for the 16 km fiber

These results validate that the 5G-XHaul optical segment is able to cope with 4G and 5G fronthaul requirements.

EVALUATION OF SDN FEATURES FOR BACKHAUL SERVICES

To evaluate the impact of the SDN control plane on the reliability provided to backhaul services, each backhaul slice runs through a different path in the wireless segment. Figure 3 depicts how slice 1 traverses first a 60 GHz hop, then a Sub-6 hop, and two more 60 GHz hops before connecting to the optical segment; whereas slice 2 traverses two 60 GHz hops and connects to the optical segment (cf. labels s1 and s2 in Fig. 3). For each slice we run an H.264 HD video between the VM and a tablet device attached to the slice's virtual AP through the optical and wireless segments. Each HD video requires approximately 3-4 Mb/s to run smoothly.

To provide reliability in the wireless backhaul, we use an SDN feature called Fast Local Link Reroute (FLRR) [14], which involves the L0 controller proactively installing a *main* and a *backup* label switched path for each slice, and having a fast recovery agent installed in the wireless devices that detects the link failure and diverts affected packets toward the backup path. The backup label switched path for slice 1 is configured through the same links used by slice 2. To evaluate this feature, we start playing the HD videos, and then break the Sub-6 link traversed by slice 1.

In [8] we report a traffic trace captured while streaming the HD video for slice 1, including the break of the Sub-6 link. There, it can be seen how right after the link break the TCP based video stream enters Slow Start, but traffic keeps flowing at all times. Indeed, no glitch was appreciated in the HD video of slice 1 while rerouting the traffic. The HD video for slice 2 also played flawlessly throughout the experiment. (A video of this experiment can be seen at https://www.youtube. com/ watch?v=NExIMi5tozU.)

EVALUATION OF

JOINT FRONTHAUL AND BACKHAUL SERVICES

We now analyze the ability of the 5G-XHaul optical segment to jointly deliver backhaul and fronthaul services. To operate at the full capacity provided by the optical segment, we loopback the fibers between WeTheCurious and the laboratory at Bristol University, thus disconnecting the wireless segment. An 8 km fiber spool is used in this experiment introducing a base delay of 80 µs. We evaluate Ethernet services using an Ethernet analyzer that generates two 4.9 Gb/s streams with the VLAN tag corresponding to the label switched paths for slice 1 and slice 2. Concurrently to the Ethernet traffic, we generate a CPRI line rate 5 stream (4.9 Gb/s) between the BBU and the Massive MIMO antenna array.

We verify in the Ethernet and CPRI analyzers that the correct 4.9 Gb/s are delivered for each Ethernet slice and for the CPRI service while operating concurrently. Additionally, Fig. 5 depicts the round trip delay experienced by each service. We observe that the CPRI service and the two Ethernet slices experience, respectively, a round trip delay of 85 µs, 92 µs, and 87 µs. The processing introduced by TSON explains the slightly higher delay in the case of Ethernet. In addition, we verified the correct reception of a 16-QAM constellation over the CPRI service by tapping into one of the antenna elements of the Massive MIMO array [9]. Generalized Frequency Division Multiplexing (GFDM) [18] was used to modulate the RF signal between the BBU and the SDR. The correct reception of the 16-QAM constellation, while concurrently transporting error-free Ethernet traffic, validates the ability of the 5G-XHaul architecture to jointly transport backhaul and fronthaul services.

EVALUATION OF 5G-XHAUL HIERARCHICAL CONTROL PLANE

We conclude our evaluation studying the time required by the 5G-XHaul hierarchical control plane to instantiate an end-to-end connectivity service. The following process is required:

- The L1 controller receives a COP service-call request through its northbound interface issued by the L2 controller.
- The L1 controller derives the L0 controllers that need to be involved in this particular service-call, and issues the corresponding COP service-calls.

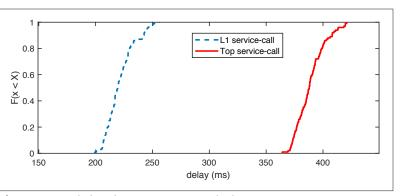


Figure 6. Control plane latency to set-up multi-domain connectivity service.

- L0 controllers return the details of the (pre-) provisioned label switched paths to the L1 controller in their COP response.
- The L1 controller builds the COP response to the L2 controller, including the information of the IATN functions involved in the end-toend service.
- The L2 controller contacts the involved ETN and IATNs to install the necessary bindings to perform the MAC-in-MAC encapsulation in the ETNs, and the stitching of label switched paths between domains in the IATNs.

To increase statistical confidence we instantiate 100 different connections and measure the Cumulative Distribution Function (CDF) of the aggregated results. The solid red line in Fig. 6 represents the overall connection provisioning time when the 5G-XHaul L2 controller establishes a connection between two ETN functions located in two different control plane domains. We can see that in the worst case, the overall service provisioning time is well below 500 ms. To understand the contribution of the L1 controller in the overall connection provisioning time, the dashed blue line in Fig. 6 represents the CDF of the time between the moment the L2 controller issues the service-call request to the L1 controller (step i.), until the time when the label switched paths in each domain are provisioned and the L2 controller receives the response from the L1 controller (step iv.). The measured provisioning time as a result of these two steps is 250 ms. These service provisioning times are orders of magnitude smaller than the times required in current networks to set up multi-domain connectivity services, and can be considered a stepping stone toward fully automating control and management functions in future transport networks.

CONCLUSIONS

The upcoming deployment of 5G RANs leads to an increased variety of the transport interfaces required to connect base stations to the core network. It is of key importance to design transport networks able to serve all these interfaces in a cohesive way. In this article we presented 5G-XHaul, a novel wireless-optical transport network architecture that supports concurrent backhaul and fronthaul services, under a unified SDN control plane. We have used a city-wide testbed in Bristol to characterize the performance of the 5G-XHaul architecture, and to demonstrate the ability to concurrently supThe upcoming deployment of 5G RANs leads to an increased variety of the transport interfaces required to connect base stations to the core network. It is of key importance to design transport networks able to serve all these interfaces in a cohesive way. port backhaul and fronthaul services. We claim that the features delivered by 5G-XHaul are an important step to support the deployment of 5G mobile networks.

ACKNOWLEDGEMENTS

This work has been supported by the EU through grant No 671551 (5G-XHaul). The authors thank Bristol is Open (BiO) for their support in the experimentation.

REFERENCES

- J. Bartelt et al., "5G Transport Network Requirements for the Next Generation Fronthaul Interface," Proc. EURASIP J. Wireless Commun. Networking 2017.1, May 2017, p. 89.
- [2] Common Public Radio Interface, URL : http://www.cpri. info/ (visited on 03/27/2019).
- [3] 3GPP TS 23.501, Technical Specification Group Services and Systems Aspects; System Architecture for the 5G System, Mar. 2018: Stage 2.
- [4] S. Dahlfort et al., "Enabling Intelligent Transport in 5G Networks," Ericsson Technology Review, Mar. 2018.
- [5] Proposal of Architecture of Slicing Packet Network (SPN) for 5G Transport, Jan. 2018: ITU-T SG 15 Contribution 678.
- [6] A. Tzanakaki et al., "Wireless-Optical Network Convergence: Enabling the 5G Architecture to Support Operational and End-User Services," *IEEE Commun. Mag.*, vol. 55, no. 10, Oct. 2017, pp. 184–92.
- [7] I. Demirkol et al., "5G Transport Network Blueprint and Dimensioning for a Dense Urban Scenario," Proc. 2017 European Conf. Networks and Commun. (EuCNC), June 2017, pp. 1-6.
- [8] 5G-XHaul Deliverable D5.3, Demonstration and Evaluation of the 5G-XHaul Integrated Prototype, 2018: July, URL : https://www.5g-xhaul-project.eu/ (visited on 03/27/2019).
- [9] Multichannel Bi-Directional DWDM Applications with Port Agnostic Single-Channel Optical Interfaces, ITU, 2018.
- [10] G. S. Zervas et al., "Time Shared Optical Network (TSON): A Novel Metro Architecture for Flexible Multigranular Services," Proc. 2011 37th European Conf. Exhibition on Optical Commun., Sept. 2011, pp. 1–3.
- [11] D. Giatsios et al., "Design and Evaluation of a Hierarchical SDN Control Plane for 5G Transport Networks," Proc. 2019 IEEE Int'l. Conf. Commun. (ICC), June 2019, pp. 1–6.
- [12] R. Muñoz et al., "The Need for a Transport API in 5G Networks: The Control Orchestration Protocol," Proc. 2016 Optical Fiber Commun. Conf. Exhibition (OFC), Mar. 2016, pp. 1–3.
- [13] ⁷ 5G-XHaul Deliverable D3.3, 5G-XHaul Algorithms and Services Design and Evaluation, 2018: July, URL : https:// www.5g-xhaul-project.eu/ (visited on 03/27/2019).
- [14] 5G-XHaul Deliverable D3.2, Design and Evaluation of Scalable Control Plane, and of Mobility Aware Capabilities and Spatio-Temporal Demand Prediction Models, 2017: July, URL: https://www.5g-xhaul-project.eu/ (visited on 03/27/2019).
- [15] N. Michailow et al., "Generalized Frequency Division Multiplexing for 5th Generation Cellular Networks," *IEEE Trans. Commun.*, Vol. 62, no. 9, Sept. 2014, pp. 3045–61.

BIOGRAPHIES

DANIEL CAMPS-MUR leads the Mobile and Wireless Internet group at I2CAT in Barcelona. Previously, he was a senior researcher at NEC Network Laboratories in Heidelberg, Germany. His research interests include mobile networks, Internet of Things, and Software Defined Networking. He was the technical coordinator of the H2020 5G-XHaul project.

JESÚS GUTIÉRREZ received the B.S. degree and the Ph.D. in telecommunication engineering from the University of Cantabria, Spain, in 2008 and 2013, respectively. Since 2013, he has been with IHP working on high-performance wireless communications systems. He was the coordinator of the H2020 5G-XHaul project.

ECKHARD GRASS is the team leader of the Wireless Broadband Communications Group at IHP, and a professor in the Department of Computer Science at Humboldt-University Berlin. Previously he was a senior lecturer in microelectronics at the University of Westminster, London, U.K. ANNA TZANAKAKI is a research fellow at the University of Bristol, UK, and an assistant professor at the University of Athens, Greece. She also serves as an associate editor of JOCN (IEEE/ OSA) and a TPC member of several international conferences.

PARIS FLEGKAS received a Diploma in electrical and computer engineering from Aristotle University, Greece, and an M.Sc. and a Ph.D. from the University of Surrey, UK. He is an adjunct lecturer and a senior researcher at the University of Thessaly.

KOSTAS CHOUMAS received the Diploma, M.S. and Ph.D. degrees in electrical and computer engineering from the University of Thessaly, Volos, Greece, in 2007, 2008 and 2015, respectively. Since 2015 he has been a postdoctoral associate with the University of Thessaly.

DIMITRIS GIATSIOS has been with the Network Implementation Testbed Laboratory since 2009. Since 2012, he has been pursuing a Ph.D. at the University of Thessaly. He has participated in several research projects, including OpenLab, FLEX and 5G-XHaul.

ARASH FARHADI BELDACHI is the FPGA team leader and a senior research associate in high-speed FPGA and embedded systems design at the High Performance Networks Group, University of Bristol. He holds a Ph.D. in dynamically reconfigurable networkon-chip from the University of Bristol.

THIERNO DIALLO received his master degree in high frequency communication systems in 2012 at the Paris-Est University. He worked at Orange Labs in Lannion where he received his Ph.D. in 2016. He joined High Performance Network group at the University of Bristol in 2017 where he is working on 5G technologies.

JIM ZOU is a senior engineer in the Advanced Technology department at ADVA Optical Networking SE. He has been participating in various EU FP7 and Horizon 2020 research. He received the Ph.D. degree in 2015 from the Electro-Optical Communication group, Eindhoven University of Technology, The Netherlands.

PETER LEGG works in the CTO office as a system architect for the SME Blu Wireless Technology Ltd. based in Bristol, UK. After receiving an M.A. in physics and a Ph.D. in electronic engineering, he has worked in mobile communications R&D at Motorola, IPWireless and Huawei.

JENS BARTELT received his M.S. and Ph.D. degrees in alectrical engineering from Technische Universitat Dresden, Germany, in 2012 and 2017, respectively. From 2013 to 2017, he was a resource associate at Vodafone Chair Mobile Communication Systems at TU Dresden. Since 2018, he has been a system architect at Airrays GmbH.

JAY KANT CHAUDHARY received his M.Sc. in electrical engineering from Tampere University of Technology (TUT), Finland in Dec. 2014. In Nov. 2015, he joined Vodafone Chair Mobile Communications Systems at TU Dresden, Germany.

AUGUST BETZLER is a research engineer at i2CAT in Barcelona, Spain. He contributes to the standardization of new communication protocols for IoT as a member of the IETF. In 2010 he received his Diplom degree in computer science from the Technical University of Hamburg and in 2015 his Ph.D. from the Polytechnic University of Catalonia.

JOAN JOSEP ALEIXENDRI is a research engineer at i2CAT in Barcelona, Spain. In 2016 he received his Bachelor degree in computer science from the Polytechnic University of Catalonia.

RICARDO GONZÁLEZ is a software engineer at i2CAT in Barcelona. His primary interests include software design and architecture.

DIMITRA SIMEONIDOU is a full professor of high performance networks at the University of Bristol and the Director of the Smart Internet Lab. She is on the editorial team of leading journals and she chairs committees, conferences, standardization groups and fora in the relevant bodies. She is the author or coauthor of over 400 papers in peer reviewed journals and international conferences, book chapters, several standardization documents and patents.